# **ZANEEN**<sub>®</sub>

## **SLASH 30 RECESSED**

## E12I0048-

base number Color

Lens Temperature Options

1. To build a product code in our configurator select the specify button on the base model # product page

2. To build a manual product code on this datasheet choose from the options listed below in blue font and add the suffix to the base model #

### GENERAL

Series: Slash 30
Brand: Unonovesette
Division: Exterior
Mounting Type: Recessed
Mounting Location: In-Ground
Subcategory: Wallwash
PHYSICAL
Shape: Rectangle
Length (mm): 282
Length (in): 11 <sup>1</sup> / <sub>8</sub>
Width (mm): 30
Width (in): 1 <sup>3</sup> / <sub>16</sub>
Height (mm): 53.5
Height (in): $2\frac{1}{8}$
Light Distribution: Adjustable / Direct
Weight (kg): 0.46
Weight (lbs): 1.014
Diffuser: Extra clear tempered 6mm
Fixture Finish: ANA
Fixture Material: Extruded Aluminum
Cable Details: IP68 30cm Cable with Easy Lock system

### ELECTRICAL

Lamp Type: LED
Input Wattage (W): 7.6
Total Output Wattage (W): 6
Dimming: Non-Dimmable
Driver Included: No
Driver Location: Remote
Driver Type: Constant Voltage - Universal
Driver Class: Class 2
Input Voltage (V): 120 - 277
Output Voltage (V): 24
Upon Request: Phase Dimming (120Vac only) / 0-10V Dimming
LED

Color Temperature (*K): 2200 / 2700 / 3000 / 4000	
Max. Delivered Lumen (lm): 640 (3000K)	

CRI: >90 CRI
Lamp Life (hrs): 100000

Lamp	Life	(hrs)	: 100

### OPTICAL

Optic°: 12 / 21/ 31 / 46 / 13x36	
Adjustability: Tilt ±20°	

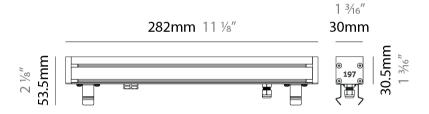
### RATINGS AND CERTIFICATIONS

Certified By: Certified for North American Standards	
IP rating: IP67	
IK Rating: IK06	

PROJECT TYPE SPECIFIER

QUANTITY DATE





Zaneen Group Inc. © 2024, T 1800-388-3382, F 416-247-9319, www.zaneen.com

Available for International specifications by adding 'INT' at the end of the existing Model #. For assistance on 'custom' specifications, contact zteam@zaneen.com.

# **ZANEEN**<sub>®</sub>

## **SLASH 30 RECESSED**

## E12|0056-

base number Color Temperature Options

1. To build a product code in our configurator select the specify button on

Lens

the base model # product page 2. To build a manual product code on this datasheet choose from the

options listed below in blue font and add the suffix to the base model #

## GENERAL

Series: Slash 30
Brand: Unonovesette
Division: Exterior
Mounting Type: Recessed
Mounting Location: In-Ground
Subcategory: Wallwash
PHYSICAL
Shape: Rectangle
Length (mm): 282
Length (in): 11 <sup>1</sup> / <sub>8</sub>
Width (mm): 30
Width (in): 1 <sup>3</sup> / <sub>16</sub>
Height (mm): 53.5
Height (in): $2\frac{1}{8}$
Light Distribution: Adjustable / Direct
Weight (kg): 0.46
Weight (lbs): 1.014
Diffuser: Extra clear tempered 6mm
Fixture Finish: ANA
Fixture Material: Extruded Aluminum
Cable Details: IP68 30cm Cable with Easy Lock system

### ELECTRICAL

Lamp Type: LED
Input Wattage (W): 4.18
Total Output Wattage (W): 3.27
Dimming: Non-Dimmable
Driver Included: No
Driver Location: Remote
Driver Type: Constant Voltage - Universal
Driver Class: Class 2
Input Voltage (V): 120 - 277
Output Voltage (V): 24
Upon Request: Phase Dimming (120Vac only) / 0-10V Dimming
LED

Color remperature ( K): 2200 / 2700 / 3000 / 4000
Max. Delivered Lumen (lm): 315 (3000K)

CRI: >90 CRI		
Lamp Life (hrs): 100000		

#### OPTICAL

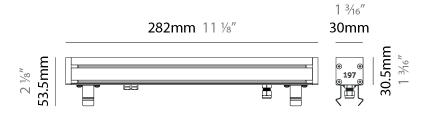
Optic°: 12 / 21/ 31 / 46 / 13x36	
Adjustability: Tilt ±20°	

### RATINGS AND CERTIFICATIONS

Certified By: Certified for North American Standards	
IP rating: IP67	
IK Rating: IK06	

TYPE 			
QUANTITY			
DATE			





Available for International specifications by adding 'INT' at the end of the existing Model #. For assistance on 'custom' specifications, contact zteam@zaneen.com.

# **ZANEEN**<sub>®</sub>

## **SLASH 30 RECESSED**

## E12|0057-

base number Color Temperature Options

1. To build a product code in our configurator select the specify button on

Lens

the base model # product page 2. To build a manual product code on this datasheet choose from the

options listed below in blue font and add the suffix to the base model #

## GENERAL

Series: Slash 30
Brand: Unonovesette
Division: Exterior
Mounting Type: Recessed
Mounting Location: In-Ground
Subcategory: Wallwash
PHYSICAL
Shape: Rectangle
Length (mm): 282
Length (in): 11 $\frac{1}{8}$
Width (mm): 30
Width (in): $1^{3}_{16}$
Height (mm): 53.5
Height (in): $2\frac{1}{8}$
Light Distribution: Adjustable / Direct
Weight (kg): 0.46
Weight (lbs): 1.014
Diffuser: Extra clear tempered 6mm
Fixture Finish: ANA
Fixture Material: Extruded Aluminum
Cable Details: IP68 30cm Cable with Easy Lock system

### ELECTRICAL

Lamp Type: LED	
Input Wattage (W): 8.48	
Total Output Wattage (W): 6.63	
Dimming: Non-Dimmable	
Driver Included: No	
Driver Location: Remote	
Driver Type: Constant Voltage - Universal	
Driver Class: Class 2	
Input Voltage (V): 120 - 277	
Output Voltage (V): 24	
Upon Request: Phase Dimming (120Vac only) / 0-10V Dimming	
LED	

C	bior Temperature (*K): 22007 27007 30007 4000
М	ax. Delivered Lumen (lm): 570 (3000K)

Max. Delivered Editien (inf). 516 (500010)	
CRI: >90 CRI	
Lamp Life (hrs): 100000	

### OPTICAL

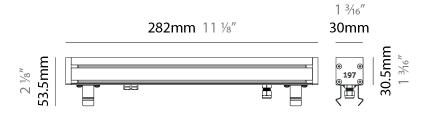
Optic°: 12 / 21/ 31 / 46 / 13x36	
Adjustability: Tilt ±20°	

## RATINGS AND CERTIFICATIONS

Certified By: Certified for North American Standards	
IP rating: IP67	
IK Rating: IK06	

PROJECT		
ТҮРЕ		
SPECIFIER		
QUANTITY		
DATE		





Zaneen Group Inc. © 2024, T 1800-388-3382, F 416-247-9319, www.zaneen.com

Available for International specifications by adding 'INT' at the end of the existing Model #. For assistance on 'custom' specifications, contact zteam@zaneen.com.



## SLASH 30 COLOR FINISH CHART

PROJECT

PROJECT			
TYPE			
SPECIFIER			
QUANTITY			
DATE			

#### **Fixture Finish**



Digital: Not all screens are calibrated the same, and therefore, colors will appear differently between screens. Physical: When texture is involved, there will be variations in color, character and tone within a product series and between product families.



Available for International specifications by adding 'INT' at the end of the existing Model #. For assistance on 'custom' specifications, contact zteam@zaneen.com. In a constant effort to supply the best product, we reserve the right to change specifications or materials without notice. The most recent specification sheets are found at zaneen.com

## ZANEEN.

## SLASH 30

LEGEND

PROJECT

TYPE

SPECIFIER QUANTITY

DATE

#### special LED (upon request) RGB, RGBW, tunable, gold+, meat+, art+, fashion+ 1 floor-mounted Y pivotable $\circledast$ 1 0 wall and ceiling: recessed and surface mounted rotating warm dim / natural dimming LED Œ illuminate tilted Î ceiling-mounted and wall-mounted rechargeable battery powered Ø Ţ wall-mounted color of suspension cable fixture with natural vivid LED (upon request) -> 1 $\mathbb{Y}$ omni-directional light distribution 1 CRI length of suspension cable color rendering index Ä direct light distribution Δ reflector degree selection °K color temperature direct/indirect light distribution s s LM) super spot lumen (luminous flux) Å Y LM indirect light distribution lens efficacy (lumens per watt) asymmetric light distribution Q UGR Unified Glare Rating (UGR) range from 5-40 lens pack 0 ÷ marine grade (AISI 316 stainless steel) Ă aura light distribution shine ring 9 round wall or ceiling cut-out lacksquareintegrated shine ring with diffuser 1 walk on 5 square wall or ceiling cut-out Ö free individual colors 01-29 . drive on individual colors: 00 (free of charge), 01-25 (extra d Ċ DSC the supplied jig specifies the cutout dimensions Dark Sky Compliance charge) Americans with Disabilities Act (less than 4" off the wall located between 27"-84" from floor) (++) M minimum distance (meters) lamp - object luminaire part to be colored (F1) Ġ • Î lamp protected against explosion recessed depth luminaire part to be colored (F2) blown glass using traditional methods by master € ceiling thickness in mm luminaire part to be colored (F3) A glass blower T ceiling thickness selection luminaire part to be colored (F4) 1) acoustic material dimmable DP (phase), DV (0-10V), DD (dali), DS (step-dim) luminaire part to be colored (F5) protection class I, protection insulation included or excluded LED driver/transformer/ control gear color of 3-circuit adaptor protection class II, protection insulation $\odot$ У indirect diffuser 1 separately switchable ETL Certified to UL and CSA Standards 2 sensor D direct diffuser 6 UL Certified to UL and CSA Standards

ball-proof (upon request)

## **IP RATING**

remote control

available upon request

0

2

IP20	protected against ingress of solid bodies greater than 12.5mm (finger)
IP33	protected against ingress of solid bodies greater than 2.5mm protected against sprays of water up to 60 degrees from the vertical (rain)
IP40	protected against ingress of solid bodies greater than 1mm (wire) no protection against the ingress of moisture
IP43	protected against ingress of solid bodies greater than 1mm (wire) protected against sprays of water up to 60 degrees from the vertical (rain)
IP44	protected against ingress of solid bodies greater than 1mm (wire) protected against water splashed from all directions
1954	protected against limited ingress of dust (wet rooms/covered outdoor areas) protected against water splashed from all directions
1965	protected against ingress of dust protected against jets of water
1966	protected against ingress of dust protected against powerful jets of water or heavy seas
IP67	protected against ingress of dust protected against immersion of water between 15cm - 1m for 30 minutes
IP68	protected against ingress of dust protected against immersion of water under pressure for long periods

## **IK RATING**

SP

(Z)

КО1	protected against 0.14 joules impact (equivalent to 0.25kg mass dropped from 56mm above the surface)
IK02	protected against 0.2 joules impact (equivalent to 0.25kg mass dropped from 80mm above the surface)
КОЗ	protected against 0.35 joules impact (equivalent to 0.25kg mass dropped from 140mm above the surface)
IK04	protected against 0.5 joules impact (equivalent to 0.25kg mass dropped from 200mm above the surface)
КО5	protected against 0.7 joules impact (equivalent to 0.25kg mass dropped from 280mm above the surface)
1606	protected against 1 joules impact (equivalent to 0.25kg mass dropped from 400mm above the surface)
IK07	protected against 2 joules impact (equivalent to 0.5kg mass dropped from 400mm above the surface)
КОВ	protected against 5 joules impact (equivalent to 1.7kg mass dropped from 300mm above the surface)
1609	protected against 10 joules impact (equivalent to 5.0kg mass dropped from 200mm above the surface)
IK10	protected against 20 joules impact (equivalent to 5.0kg mass dropped from 400mm above the surface)

CSA Certified to UL and CSA Standards

Certified for North American Standards

Zaneen Group Inc. © 2024, T 1800-388-3382, F 416-247-9319, www.zaneen.com

Available for International specifications by adding 'INT' at the end of the existing Model #. For assistance on 'custom' specifications, contact zteam@zaneen.com.

0

U

accessory